
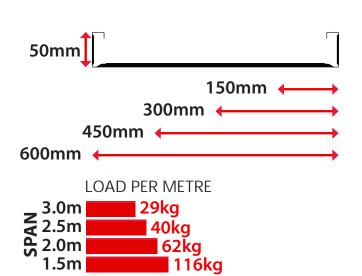
Technical Data Sheet PT3 Cable Tray

PT3 Cable tray provides premium performance for commercial & light industrial electrical projects.

Strong, versatile & easy to install, its excellent performance characteristics combined with a visually appealing profile has made it the highest regarded tray product in the electrical industry.







ACCESSORIES USED:



PT3 Cup Head Bolt & Flange Nut M10 x 20mm Z/P



Cable Tray PT3 Hold Down Strap S-Shape - Z/P



Cable Tray PT3 Radius Plate x 1950mm

Tray Size		Length Required	Fasteners Required
PT3	150	0.7m	6
PT3	300	0.9m	6
PT3	450	1.2m	8
PT3	600	1.4m	8



Cable Tray PT3 Riser Link



Cable Tray Splice (Fish) Plate to Join PT3 Tray



Cable Tray Tee Cross Bracket - PT3 Corner



Technical Data Sheet PT3 Cable Tray



CABLE TRAY SIZES:

PT3 150MM:

Side Wall Height: 50mm Cable Laying Width: 150mm Overall Width: 172mm

PT3 300MM:

Side Wall Height: 50mm Cable Laying Width: 300mm Overall Width: 322mm

PT3 450MM:


Side Wall Height: 50mm Cable Laying Width: 450mm Overall Width: 472mm

PT3 600MM:

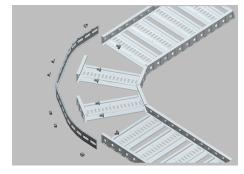
Side Wall Height: 50mm Cable Laying Width: 600mm Overall Width: 622mm

ASSEMBLY METHODS:

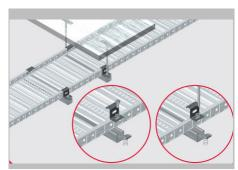
Splice:



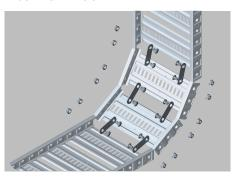
Bend:



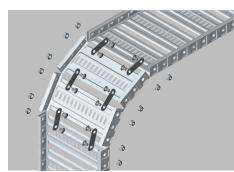
Hold Down:



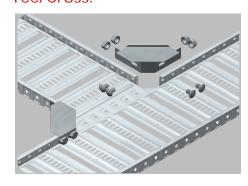
Internal Riser:



External Riser:



Tee/Cross:



^{*} The tray offers a 40mm cable laying depth.